
MITSUBISHI

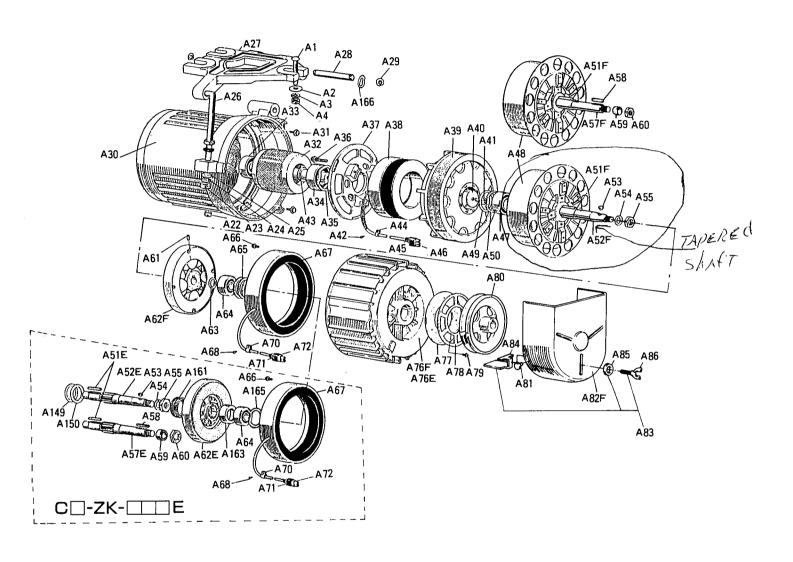
LIMI-STOP Z Clutch Motor Parts List

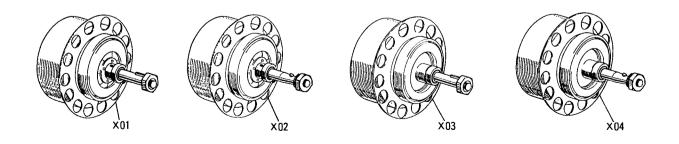
Model	CA-ZK	F-	
	CB-Zk	F-	
	CA-Zk	F-FL	
	CB-Zk	F-FL	
	CA-Zk	E-AMK	
	CB-Zk	E-AMK	
	CA-Zk	E-AMKI	
	CB-Zk	E-AMKI	
	CA-Zk	E-AMBI	
	CB-7k	E-AMBI	



INDEX	J	Page
A Motor·····		1
B Control Box		5
C Lever Unit		7
D Accessory		9

P-009B 199012





A MOTOR

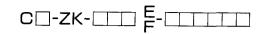
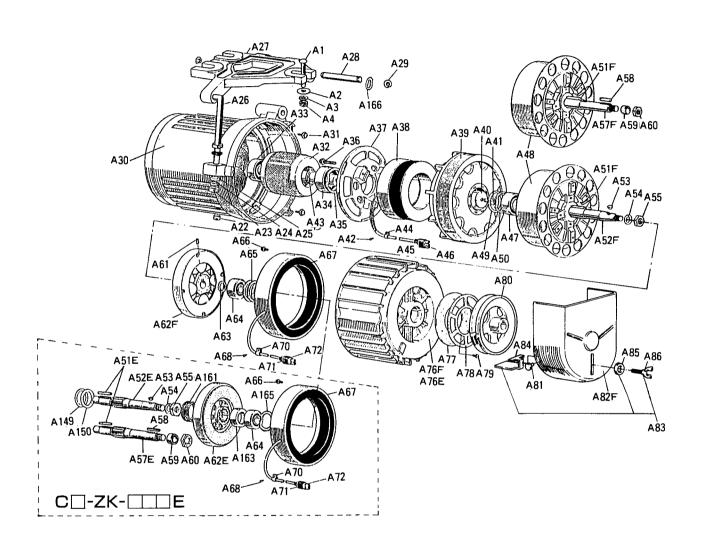
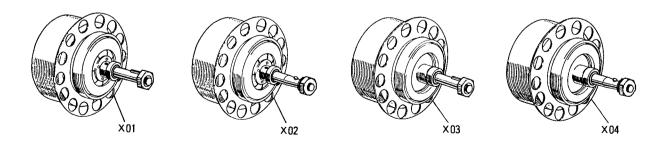


Fig. No.	Parts.No.	Description	Amt.Reg. E F
		0.1.100.70	
A1	K 11M90451403	Bolt M8×70 Washer	
A2	K 11M91490801	Spring Washer 8	• •
A3	K 10 S 91321008	Nut M8·····	
Α4	K 10 S 91001008	NUL WIO	
A22	K 10 S 93501207	Bushing 6.3×4.5	
A23	K 10 S 91001010	Nut M10	
A24	K10S91321010	Spring washer 10 ·····	
A25	K 11M91398201	Washer	
A26	K 11M 98501202	Adjusting bolt	
A27	K 11M 97899141 K 11M 92187501	Base-pin	• •
A28 A29	K 10 S 92221090	E-Ring 9	
7125		2 1 3	
	₹K11M9999991	Frame & Stator Assy.	
A31	K11M90291980	Screw	
	k K 11M9999991	Rotor (with shaft)	
A33	K 10 S 86203279	Shielded ball Bearing #6203·····Shielded ball Bearing #6204·····	
A34	K 10 S 86204379 K 11M96281647	Preload spring + 6204	
A35 A36	K 10 S 90201518	Screw with SW M5×0.8×18·····	
A37	K 11M 38212620	Middle bracket	
A38	K11M09025901	Clutch coil assy:	
A39	K11M09025902	Drive-Member Assy.(2poles)	1 1
A39	K11M09026002	Drive-Member Assy.(4poles)·····	·· 1 1
A 40	L/ 11M01207002	Washer	1 1
A40 A41	K 11M 91397903 K 10 S 90201614	Screw with SW M6×14	
A42	K 10 S 90001408	Screw M5×0.7×8	
A43	K 11M91780601	Spacer	
A44	K 10 S 94522004	Nyron clip HP-4N ·····	1 1
A45	K 11M 96823513	Cap for 3191-03R1	
A46	K 10 S 95024562	Connector ·····	
A47	K 10 S 86302273	Shielded ball bearing # 6302 ·····	
A48	K 11M09025903	Driven-Member assy:	
A49	K11M91370409	VVIIdaliei	·· 1 1
A50	K 11M96282842	Preload spring	·· · 1
A51E	K 10 S 92511118	Key 5×5×18·····	
A51F	K 10 S 92511150	Key 5×5×50 ·····	
A52E	K 11M97103605	Clutch shaft (taper)	
A52F	K 11M97103701	Clutch shaft (taper)······ Woodruff Key 4×13 (for taper)······	1
A53	K 10 S 92531413	Spring washer 10 (for taper)	
A54 A55	K 10 S 91321010 K 11M91025401	Nut M10×1 (for taper)	··1 1
A57E	K 11M97103606	Clutch shaft (straight)	1 —
A57F	K 11M 97103801	Clutch shaft (straight)	·· · 1
A58	K 11M92554002	Key 5×5×24 (for straight)······	·· 1 i
A59	K 11M91732203	Collar	·· 1 1
A CO	K 10 C 011C0012	Nut M12 (for straight) ······	1 1
A60 A61	K 10 S 91169012 K 10 S 90131108	Nut MT2 (for straight) Set screw M6×8	··1 1 ·· ··- 2
A62E	K 11 M 72220983	Armature (linning) assy	1 —
A62F	K 11M 72223301	Armature (linning) assy. ***********************************	·· · 1
A63	K 11M 91780701	Spacer	·· ··· 1
A64	K11M86202379	Shielded ball bearing #6202	·· 1 1
A65	K11M91370206	Washer	3
A66	K11M90291980	Screw ·····	
A67E	K 11M 72741202	Core assy	·· 1 1
A68	K 10 S 90751408	Screw M4×0.7×8·····	·· 1 1
A70	K 10 S 94522004	Nylon clip HP-8N·····	·· 1 1
A71	K 11M 96823512	Nylon cap ·····	·· 1 1
A72	K 10 S 95024561	Connector 3191-02R1	1 1
A76E	K 11M 38212582	Bracket (load side)·····	··1 —
A76F	K 11M 38212583	Bracket (load side)	
A77	K 11M 98483503	Filter	
A78	K 11M98707402	Plate 11	
A79	K 10 S 90751408	3016M M4X0.1X0	3 3





Α	M	\cap	т	\cap	D
А	IVI	U	1	U	П


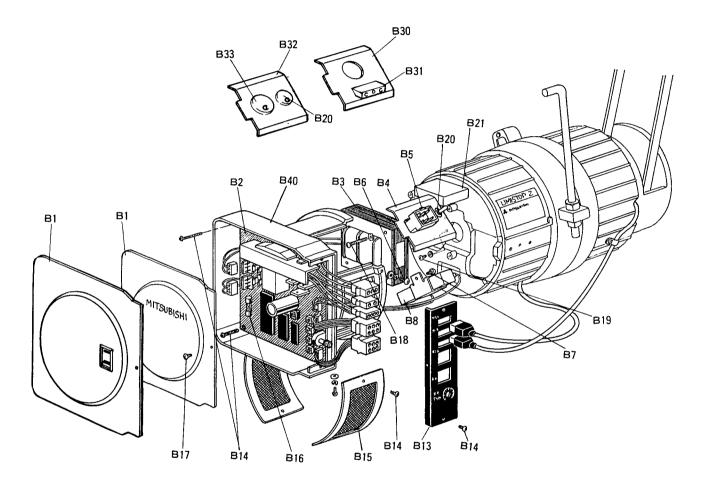


Fig.	Danta Na	D	Amt	.Reg.	
No.	Parts. No.	Description	Е	F	
	K 10 C 00202410	Screw with SW & PW M4×0.7×10		2	
	K 10 S 90203410	Belt cover		2	
A82	K 11M96813103	Washer t1.0·····	•	1	
A149	K 11M 91492502	Washer t0.25·····		_	
A 150	K 11M91370409			_	
A161	K 11M92712802	Spring		_	
A163	K 11M96823003	Cap		_	
A 165	K 11M96282835	Preload spring		_	
A166	K 11M 96282828	Preload spring		1	
× A80		PULLEY		1	
A83	K11M09023108	Belt guide assy		1	
A84	K 11M 98877701	Belt guide ·····	1	1	
A85	K 11M51212010	Washer	1	1	
A86	K 10 S 90353408	Bolt	··· 1	1	
X01	K 11M 18265281	Clutch shaft assy with armature assy (for straight)		1	
X01	K 11M18265280	Clutch shaft assy with armature assy (for taper)		1	
		Clutch shaft assy with armature assy (for straight)	1		
X03	K 11M 18265181	Clutch shaft assy with armature assy (for taper)	1		
X04	K 11M 18265180	Clutch shart assy with armature assy (for taper)			

*mark:please send us the in formation of pully(taper)-outer diameter.

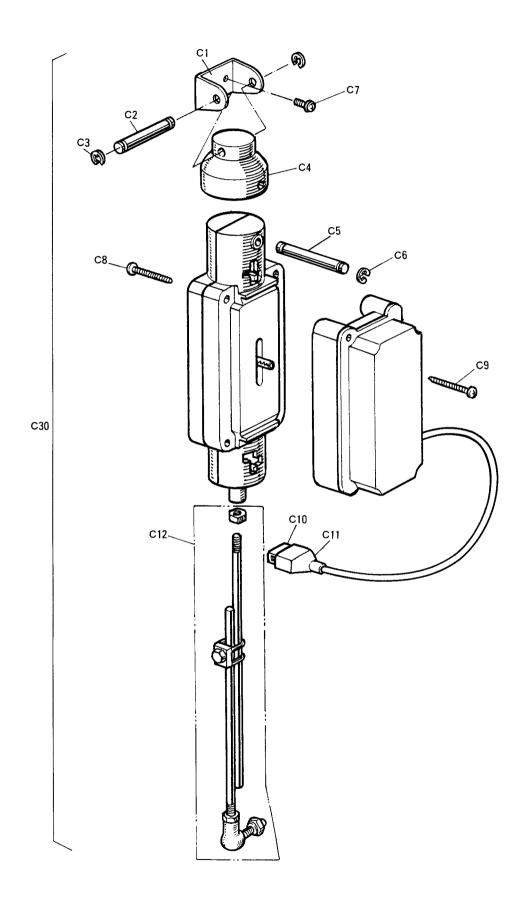


B CONTROL BOX

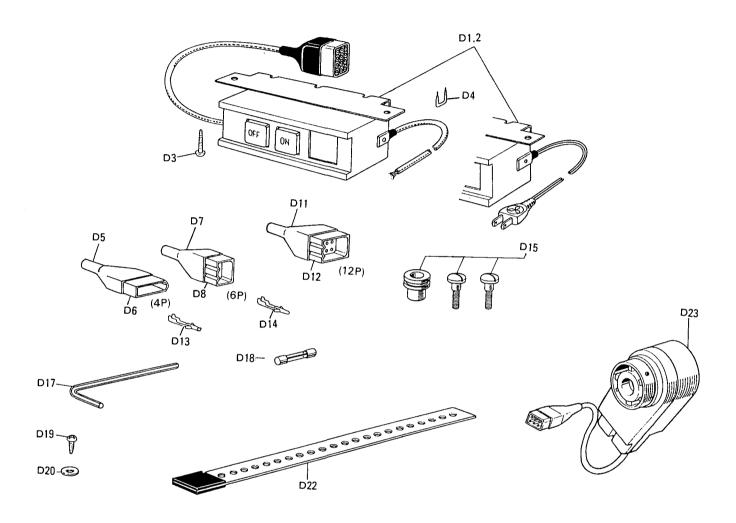


Fig. No.	Parts. No.	Description Z K	F L	A M B L	A M K	A K L	
B1	K 11M 71446031	Cover1		_	1	1	
B1	K 11M 71446131	Cover		1			
B2	K11M71409810	P.C.B assy. (LK-2A)1			_		
B2	K 11M 71409610	P.C.B assy. (LK-MBL-3A-FL)······		_	_		
B2	K 11M 71418210	P.C.B assy. (LK-AMBL-1A)······		1	_		
B2	K 11M 71418610	P.C.B assy. (LK-AMKL-1A-MK) ·····	_	_	1		
B2	K11M71418410	P.P.B assy. (LK-AMKL-1A)······		_		1	
★ B3		Transformer assy1	1	1	1	1	
B4	K 11M 98884802	Mounting plate1		1	1	1	
B5	K 11M94313601	Connector1		1	1	1	
B6	K 10 S 90203410	Screw with SW & PW M4×0.7×103	3	3	3	3	
B7	K 10 S 90751408	TTP screw M4×0.7×81	1	1	1	1	
В8	K11MFS40680K	Resistor assy 1	1	1	1	1	
D12	L 11887144000F	Cover					
B13	K 11M71448035	Cover			_	_	
B13	K 11M71448036	Cover			_	_	
B13	K 11M 71448041	Cover		ı	_	- 1	
B13	K 11M 71448134				10		
B14	K 10 S 90751408	TTP screw M4×0.7×8······10		10	10	10	
B15	K 11M 71447030	Cover assy		2	2	2	
B16	K 10 S 46001138	Fuse 8A		1	1	1	
B17	K 10 S 90203408	Screw SW & PW M4×0.7×8		2	2	2	
B18	K 10 S 90203435	Screw SW & PW M4×0.7×354		4	4	4	
B19	K 10 S 90203408	Screw SW & PW M4×0.7×82	2	2	2	2	
B20	K 11M93513601	Bushing (for lamp)1	1	1	1	1	
★B21	K 11M 95944508	Capacitor 20 µ F(250W.4P,1 Ø)	1	i	1	1	
★B21	K 11M95944507	Capacitor 16 μ F(X2=32 μ F) (400W.2P,1 \varnothing)	2	2	2	2	
★B21	K 11M95944508	Capacitor 20 μ F(X2=40 μ F) (550W.2P,1 \varnothing)	2	2	2	2	
				_		_	
B30	K 11M 98884881	Mounting plate1	1	1	1	1	
B31	K 11M 72850201	3P Receptacle ······1	1	1	1	1	
B32	K 11 H 98884803	Mounting plate · · · · · 1	1	1	1	1	
B33	K 10 S 93501321	Protective Bushing 12.5×1.2 ······1	1	1	1	1	
D.40	L/ 11 E 71 4400 40	Box1	4				
B40	K 11 E 71440042	Box	•	I	1	1	
B40	K 11 E 71440043	DUX	_	_	'	1	

★-mark: please send us the information of motor(model name, voltage frequency).



			,	۹mt.	Reg	
Fig. No.	Parts. No.	Description Z K	F L	A M B L	A M K	A M K L
C1	K 11M 71453002	Mounting plate	1	1	1	1
C2	K 11M 71461102	Mounting shaft · · · · · 1	1	1	1	1
C3	K 10 S 92221070	E-ring 72				2
C4	K 11M71630201	Mounting base (for lever unit)1	1	1	1	1
C5	K 11M 71461103	Shaft1				1
C6	K 10 S 92221070	E-ring 7 2				2
C7	K 11M90291980	Special screw2	2	2	2	2
C8	K 10 S 90704425	Screw 4×254	4	4	4	4
C9	K 10 S 90704210	Screw 3×102	2	2	2	2
C10	K 10 S 95024126	Connector 1261P1 6P1	1	1	1	1
C11	K 11M96821706	Nylon cap (blue) 1	1	1	1	1
C12	K 11M09029002	Joint shaft assy1	1	1	1	1
C30	K 11M 71400010	Lever Unit LK-CL-1 1		_	-	
C30	K 11M71400020	Lever Unit LK-CL-2	1	1	1	1



D ACCESSORY

|--|

			Ar	nt. R	eg.	
Fig. No.	Parts. No.	Description Z K	F L	A M B L	A M K	A K K
±D1	K 11M 09027380	Switch Assembly (1 Ø , 100V , 250W)	1	1	1	1
★D1	K 11M09027383	Switch Assembly (1 Ø , 100V , 400W ~) 1	1	1	1	1
★D1	K 11M09027381	Switch Assembly (1 Ø, standard)1	1	1	1	1
★D1	K 11M09027382	Switch Assembly (1 Ø, Hong Kong) 1	1	1	1	1
★D2	K 11M 30309084	Switch Assembly (3\varnothing, standard)1	1	1	1	1
★D2	K 11M09027582	Switch Assembly (3\varphi\), over 300V)	1	1	1	1
D3	K 10 S 90810616	Wood Screw 4.1×162	2	2	2	2
D4	K 11M95610701	Staple5	5	5	5	5
D5	K 11M96821704	Nylon Cap	1	1		1
D6	K 10 S 95024532	Connector 1490P-1(4P)		1		1
D7	K 11M96821706	Nylon Cap 1		1	1	1
D8	K 10 S 95024126	Connector 1261P-1(6P)1	1	1	1	1
D11	K11M96821809	Nylon Cap	_	1	1	1
D12	K 10 S 95024535	Connector 1360P(12P)	_	1	1	1
D13	K 10 S 95024592	Terminal 1381TL·····	á	a fev	V	
D14	K 10 S 95024591	Terminal 1380TL······	á	a fev	٧	
D15	K 11M09022805	Adapter 1	1	1	1	1
D17	K 11M94981101	Hexagon Spanner No.31	1	1	1	1
D18	K 10 S 46001138	Fuse 8A 1	1	1	1	1
D19	K 10 S 90810616	Wood Screw 4.1×162	2	2	2	2
D20	K 10 S 91304004	Washer 42		2	2	2
D22	K11M40740080	Stopper Plate1	1	1	1	1
D23	K11MLAK12000	Detector XC-K-12 ·····1	1	1	1	1

